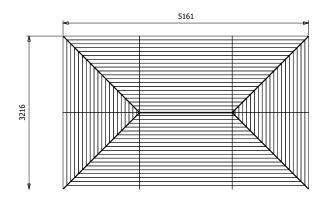
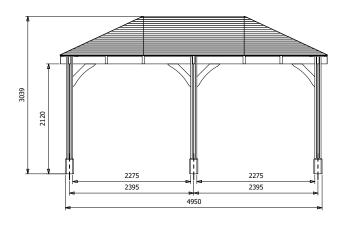
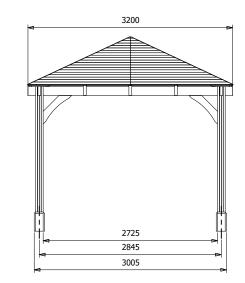
## Leviathan Walled Timber Framed Carport











## Specification

- Please Note: All sizes quoted are nominal
- External Width: 5.14m (16' 10")
- External Depth: 3.20m (10' 5")
- Internal Height: 4.67m (15' 3")
- Internal Depth: 2.72m (8' 11")
- Internal Area (m2): 12.70m2
- Overall Height: 3.04m (9' 11")
- Internal Eaves Height: 2.12m (6' 11")
- Timber: Spruce
- Guarantee: 10 Years on Timber against Rot and Insect
  Infestation
- Roof: 19mm Tongue and Groove Boards
- Roof Covering Options: None, Felt or Shingles

- Uprights: 120mm x 120mm
- Please Note: All fixings needed for assembly are supplied

• Please Note: All wood is pre-cut (with the exception of trims) for quick and easy construction.

Approx. Assembly Time: 1 - 2 Days\*

\*This is an approximate time only, based on 2 people. Assembly time may vary depending on season/weather conditions, foundation type, ability of those constructing, etc