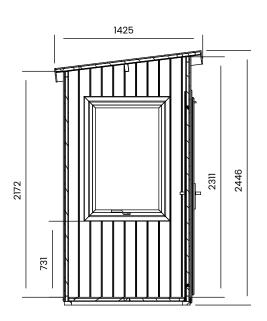
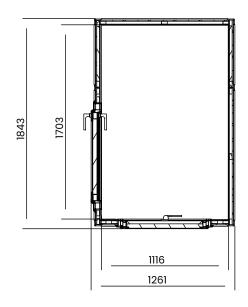
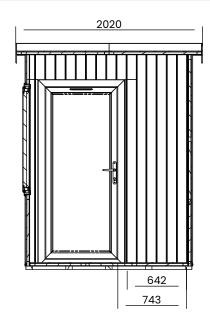
Micro Spaceship Garden Office











Specification

- Please Note: All sizes quoted are nominal
- External Width: 2.02m (6' 7")
- External Depth: 1.43m (4' 8")
- Internal Width: 1.70m (5' 6")
- Internal Depth: 1.11m (3' 7")
- Internal Area (m2): 1.89m2
- Ridge Height: 2.44m (8' 0")
- Internal Eaves Height: 2.31m (7' 6")
- Wall Thickness: 41mm SIPs Panel 10mm WPC, 25mm Insulation, 6mm MDF
- Wall U-Value (W/m2k): 0.820
- Framing: 25mm x 50mm
- Internal Finish: Grooved MDF
- Roof Thickness: 41mm Insulated Sandwich Panel
- Roof Covering: Roofing Felt as standard
- Roof U-Value (W/m2k): 0.880

- Door Opening Size: 1.84m x 0.76m (6' 0" x 2' 5")
- Window Opening Size: 1.09m x 0.73m (3' 6" x 2' 4")
- Glazing Material: 28mm Double Glazed, Toughened Glass
- Window Locking System: Multi Point with Mushroom **Headed Espagnolettes**
- Floor Bearers: Pressure Treated
- Floor: 40mm Insulated Sandwich Panel
- Gaskets: On all Windows and Doors
- uPVC Colour Options: Choice of Colours Available
- Approximately DIY Assembly Time: 1 2 Days*
- *This is an approximate time only, based on 2 people. Assembly time may vary depending on season/weather conditions, foundation type, ability of those constructing,