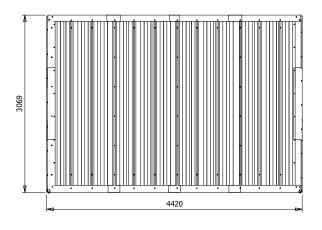
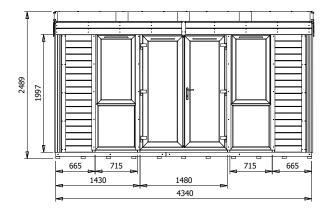
dunsterhouse.co.uk | 01234 272445

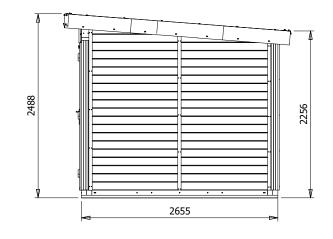
Titania INSULATED Garden Office Approx. W4.3m x D2.7m











Specification

 Please Note: All sizes quoted are nominal Overall External Dimensions: 4.40m x 3.00m (14' 5" x 9' 10") External Width: 4.30m (14' 1")
 External Depth: 2.60m (8' 6")

- Internal Width: 4.10m (13' 5")
- Internal Depth: 2.40m (7' 10")
- Internal Area (m2): 9.84m2 Ridge Height: 2.48m (8' 1")
- Internal Eaves (Front): 2.10m (6' 10")
- Internal Eaves (Rear): 1.99m (6' 6")
- Roof Overhang: 0.19m (0' 7")
- Roof Thickness: 135mm (100mm Insulated core)
- Roof U-Value (W/m2k): 0.21 W/m2K
- Floor Thickness: 40mm Insulated Sandwich Panel
 Overall Wall Thickness: 120mm
- Wall U-Value (W/m2k): 0.59 W/m2K

uPVC Colour Options: Choice of Colours Available Glazing Material: 28mm Double Glazed, Toughened Glass Timber: Pressure Treated

Guarantee: 10 Years Against Rot and Insect Infestation Please Note: All fixings needed for assembly are supplied. All wood is planed and pre-cut (with exception of trims), for quick and easy construction. No electrics or lights included.

Approximately DIY Assembly Time: 2 Days*

*This is an approximate time only, based on 2 people. Assembly time may vary depending on season/weather conditions, foundation type, ability of those constructing, etc

UPVC Colour: White included in price. Upgrade for wider colour range as shown