
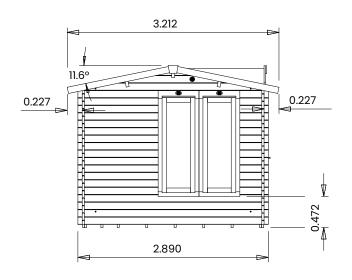
dunsterhouse.co.uk | 01234 272445

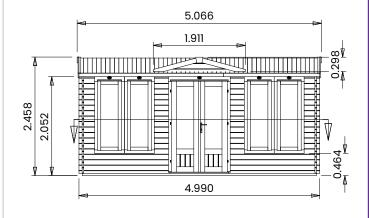
GhostFlower Log Cabin











Specification

- Please Note: All sizes quoted are nominal
- Overall External Dimensions: 5.066m x 3.212m (16' 7" x 10' 6")
- External Width: 4.990m (16' 4")
- External Depth: 2.890m (9' 5")
- Internal Width: 4.792m (15' 8")
- Internal Depth: 2.692m (8' 10")
- Internal Area (m2): 12.900m2
- Ridge Height: 2.458m (8' 0")
- Internal Eaves Height: 2.078m (6' 9") Plenty of Headroom!
- Roof Overhang: 0.227m (0' 9")
- Wall Thickness: 34mm
- Floor Thickness: 19mm
- Roof Thickness: 19mm
- Roof Purlins: 210 x 45mm

- Floor Bearers: Pressure Treated for Longevity
- Double Door walkthrough height: 1.821m (5' 11")
- Double Door walkthrough width: 1.096m (3' 7")
- Door Locking System: Multi-point lock
- Window Opening Size: 1.371m x 0.436m (4' 5" x 1' 5")
- Included as Standard: Plastic Vents, Adjustable Storm Braces, Assembly Instructions and Fixings

• Please Note: All wood is planed, pre-cut (with the exception of trims), and pre notched for quick and easy construction

- Fixings: All Items Supplied
- Guarantee: 10 Years on Pressure Treated Timber against Rot and Insect Infestation
- Assembly Time: 2 Days*