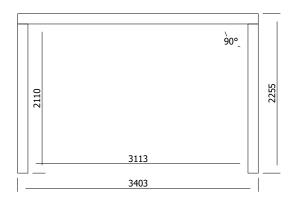
TerraCube Pergola

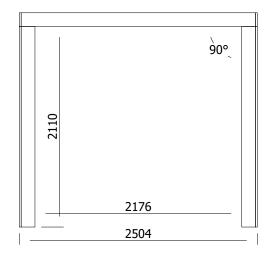




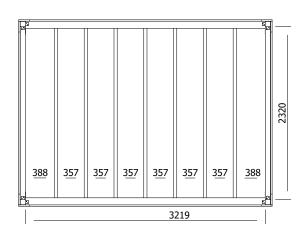
FRONT



SIDE



PLAN



Specification

- Please Note: All sizes quoted are nominal
- External Width: 3.40m (11' 1")
- External Depth: 2.50m (8' 2")
- Internal Width: 3.11m (10' 2")
- Internal Depth: 2.21m (7' 3")
- Internal area (m²): 7.47m2 (24' 6")
- Overall Height: 2.26m (7' 4")
- Panel Framing: 70mm x 70mm

- Please Note: All wood is pre-cut (with the exception of trims) for quick and easy construction.
- Please Note: All fixings needed for assembly are supplied
- Guarantee: 10 Years on Pressure Treated Timber against Rot and Insect Infestation
- Approx. DIY Assembly Time: 1 Days*
- *This is an approximate time only, based on 2 people. Assembly time may vary depending on season/weather conditions, foundation type, ability of those constructing, etc